Lane Economic Update Lane Workforce Partnership

Henry Fields Lane & Douglas Workforce Analyst February 13<sup>th</sup>, 2024



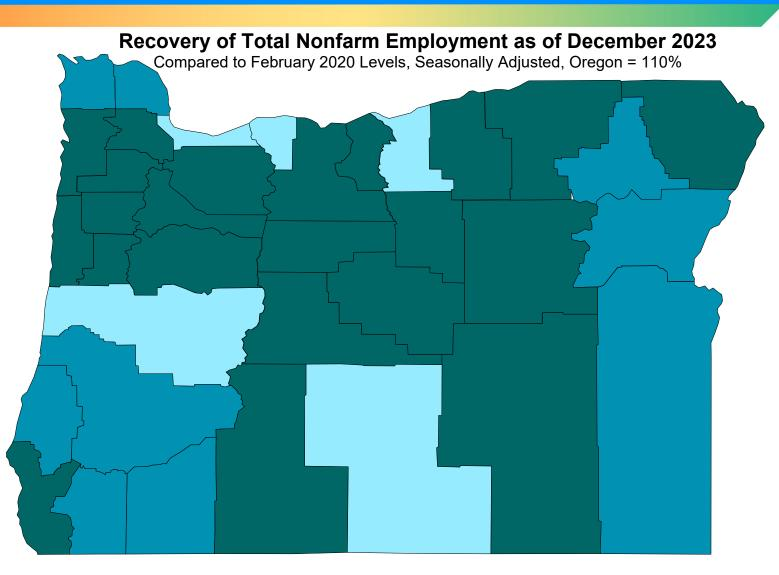
### Lane County lost more jobs than OR in the last two recessions

### Lane Job Change





### Oregon has more jobs now than before the pandemic recession



More than half (22) of all counties have regained their total pandemic recession job losses.

Recovery has been slower in parts of urban, Southern, and Eastern Oregon.

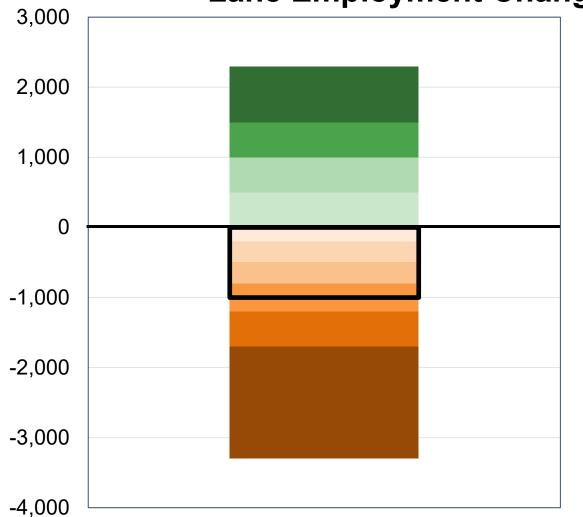
Source: Oregon Employment Department

More jobs than before recession (100% +)

Near full jobs recovery (90% to 100%) Slower recovery (89% or less)

3

mployment Department



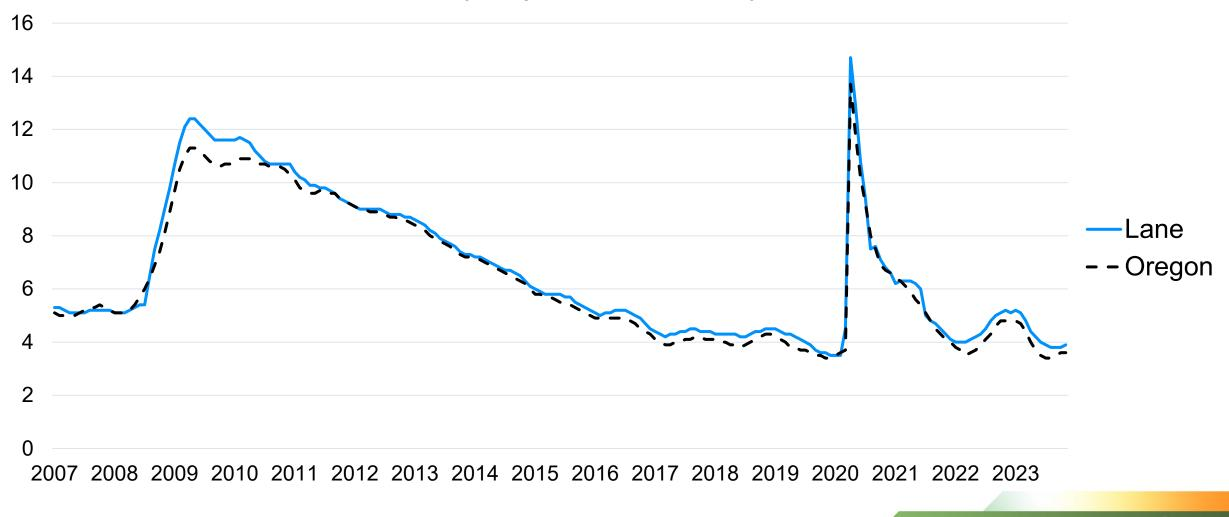
# Lane Employment Change September 2019 to 2023

- Professional & business services (+4%), 800
- Financial activities (+6%), 500
- Government minus local education (+4%), 500
- Manufacturing (+4%), 500
- **D** Total (-1%), -1,000
  - Other services (-4%), -200
- Information (-13%), -300
- Trade, transport, & utilities (-1%), -300
- Local education (-2%), -400
- Leisure & hospitality (-3%), -500
- Private education & health services (-5%), -1,600

Source: Oregon Employment Department, Current Employment Statistics

# Unemployment is near record lows

# Seasonally Adjusted Unemployment Rate



5

oymen artmen

Source: Oregon Employment Department, Local Area Unemployment Statistics

# 2023 saw fewer job vacancies, but still elevated

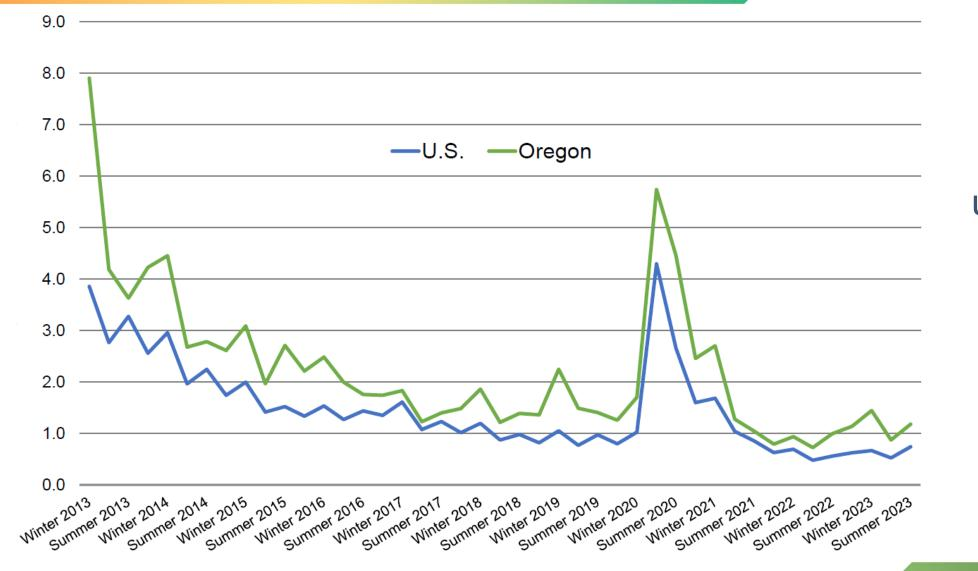
**Oregon Job Vacancies** Difficult to Fill Not Difficult 120,000 100,000 80,000 60,000 40,000 20,000 0 2015 2016 2017 2019 2021 2023 2018 2020 2022

6

mployment epartment

Source: Oregon Employment Department, Job Vacancy Survey

# Recent data shows a low jobseeker to vacancy ratio



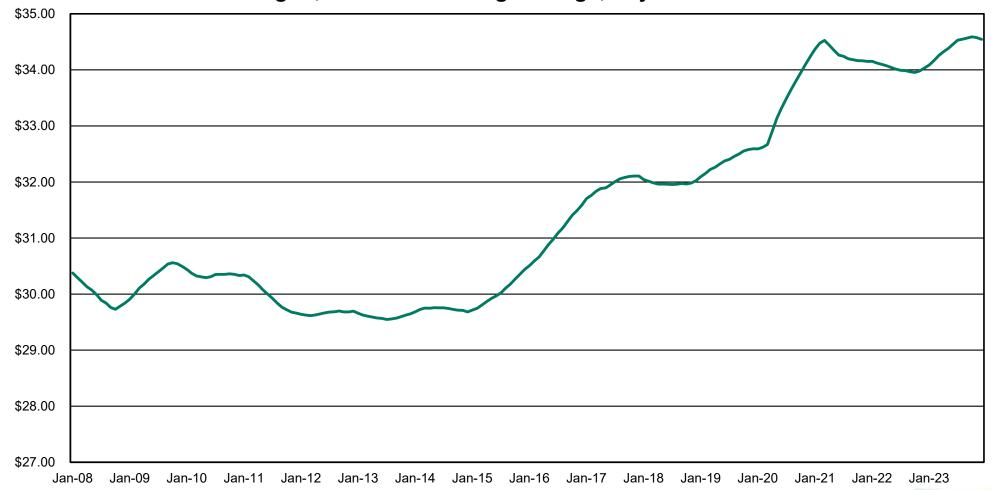
Number of unemployed people per private job opening

> Employment Department

Source: Oregon Employment Department, Bureau of Labor Statistics

### Real wages at private employers have gone up to attract workers

Average Hourly Earnings Oregon, 12-Month Moving Average, Adjusted for Inflation



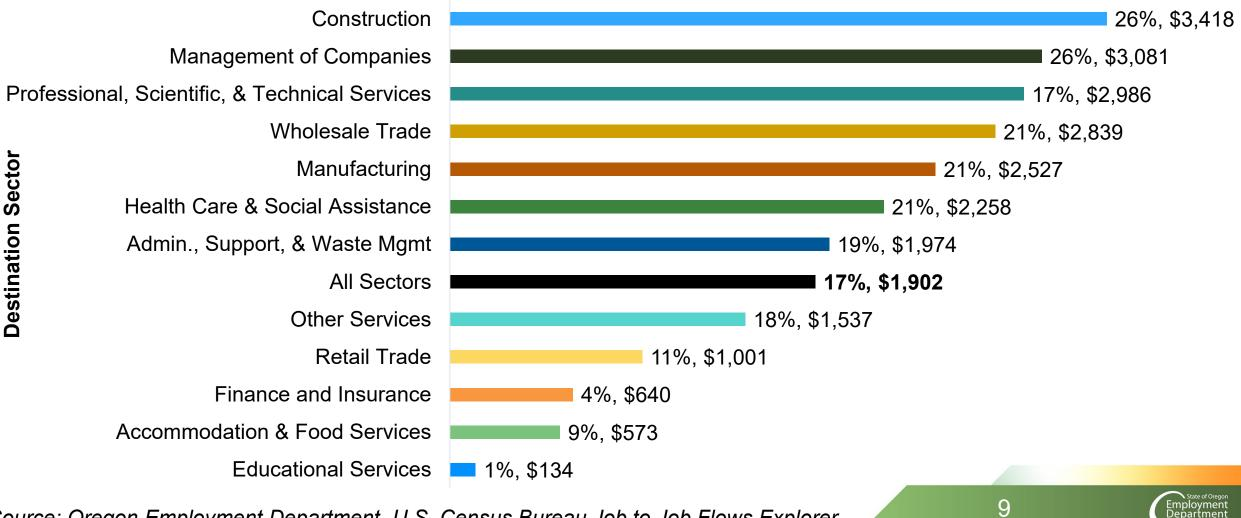
Employment Department

8

Source: Oregon Employment Department, Bureau of Labor Statistics. Inflation adjustment using CPI- U

# When people switch jobs, they're getting higher wages

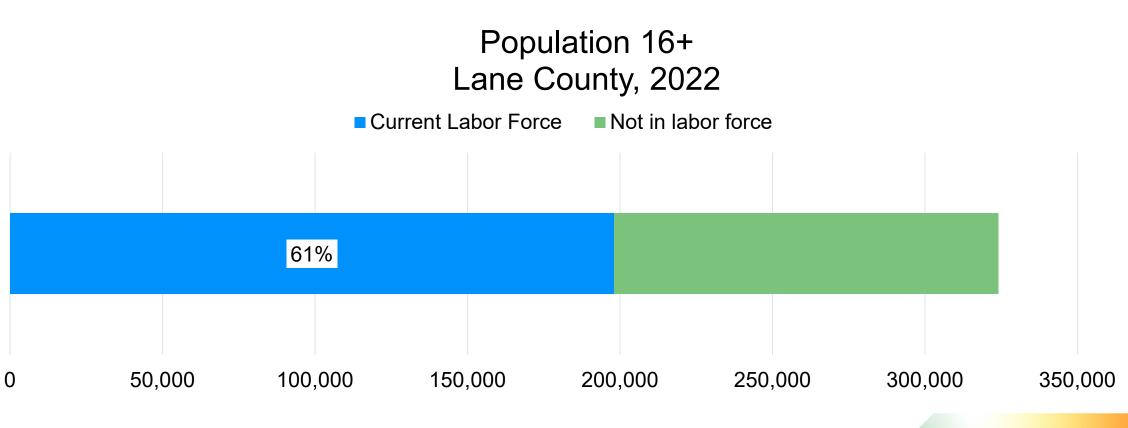
### Change in quarterly wage after job-to-job change Lane County, 2022 Q2



Source: Oregon Employment Department, U.S. Census Bureau Job to Job Flows Explorer

# A Glimpse at Lane's "Latent Labor Force"

Link to article on Quality Info

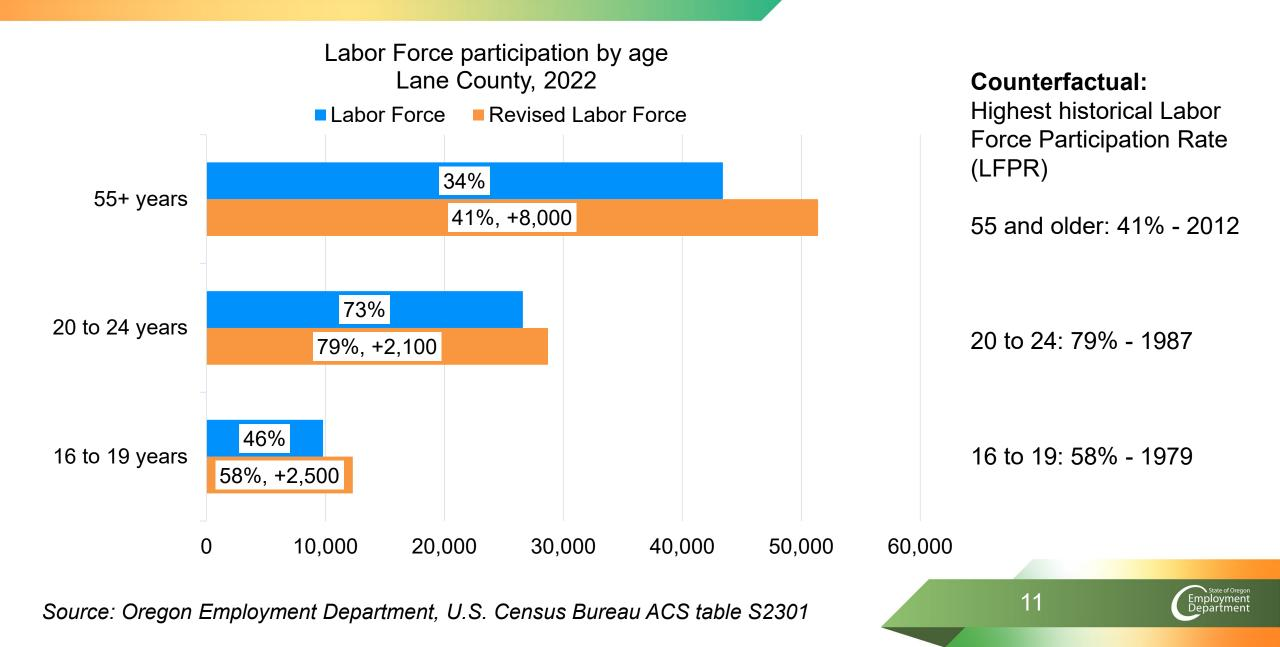


10

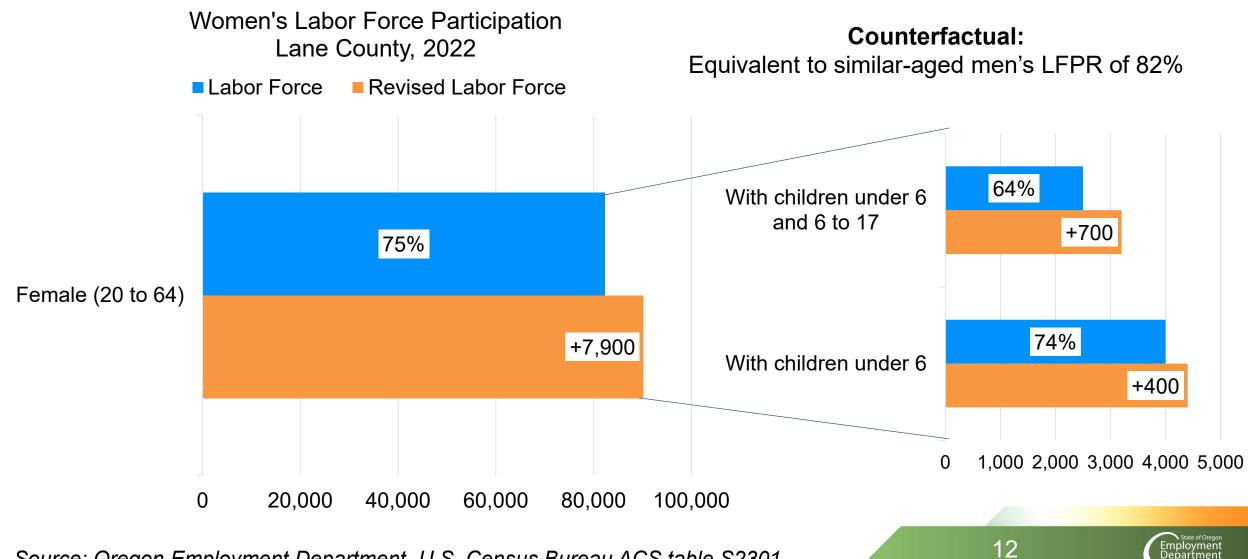
mployment epartment

Source: Oregon Employment Department, U.S. Census Bureau ACS table S2301

# Who's in the labor force, and who could be?

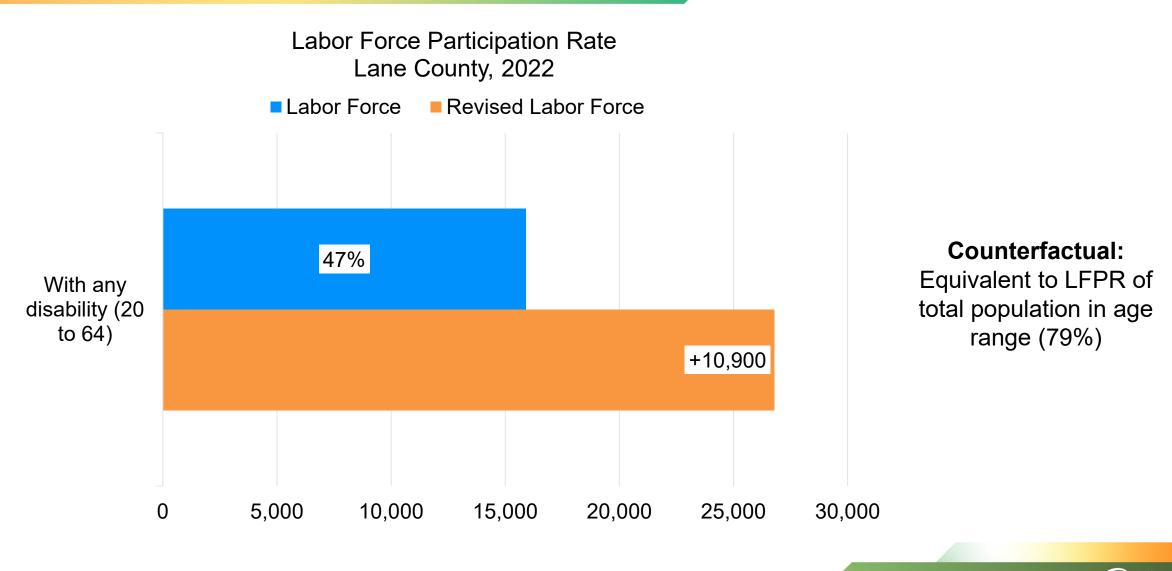


# Who's in the labor force, and who could be?



Source: Oregon Employment Department, U.S. Census Bureau ACS table S2301

# Who's in the labor force, and who could be?



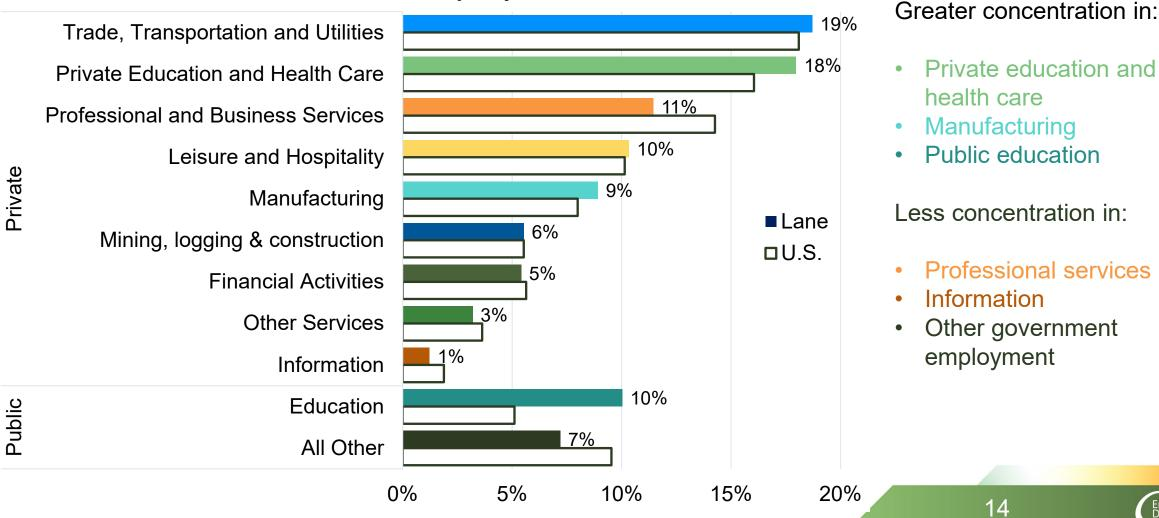
Source: Oregon Employment Department, U.S. Census Bureau ACS table S2301

13

Employment Department

# Lane's employment looks like the U.S. with certain specialties

### Employment by Industry, Nov. 2023 Not Seasonally Adjusted

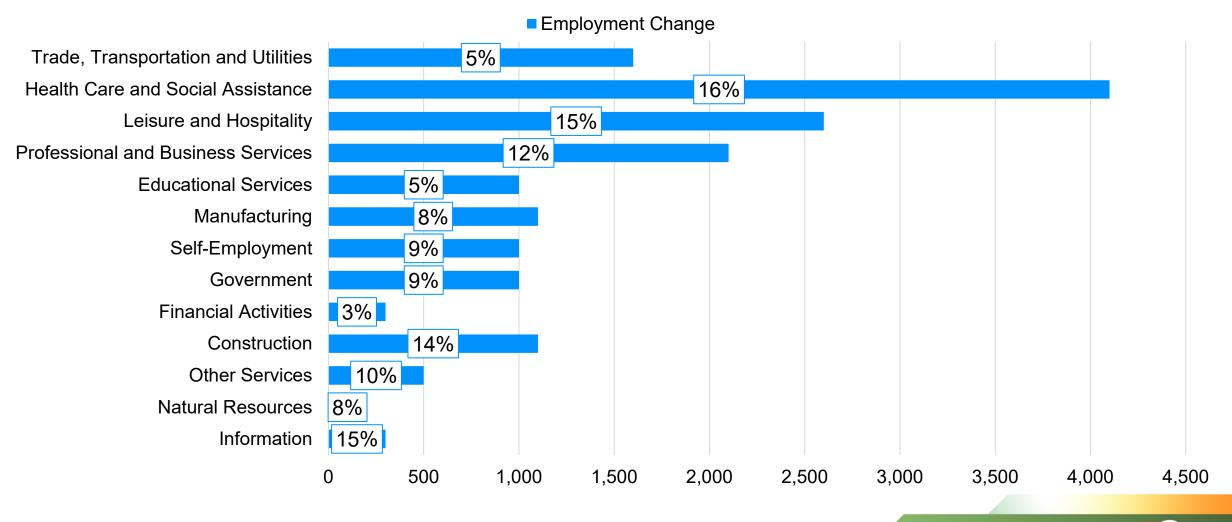


Employment Department

Source: Oregon Employment Department, Current Employment Statistics

# All major industries are projected to add jobs over 10 years

### Projected Employment Change, 2022-2032



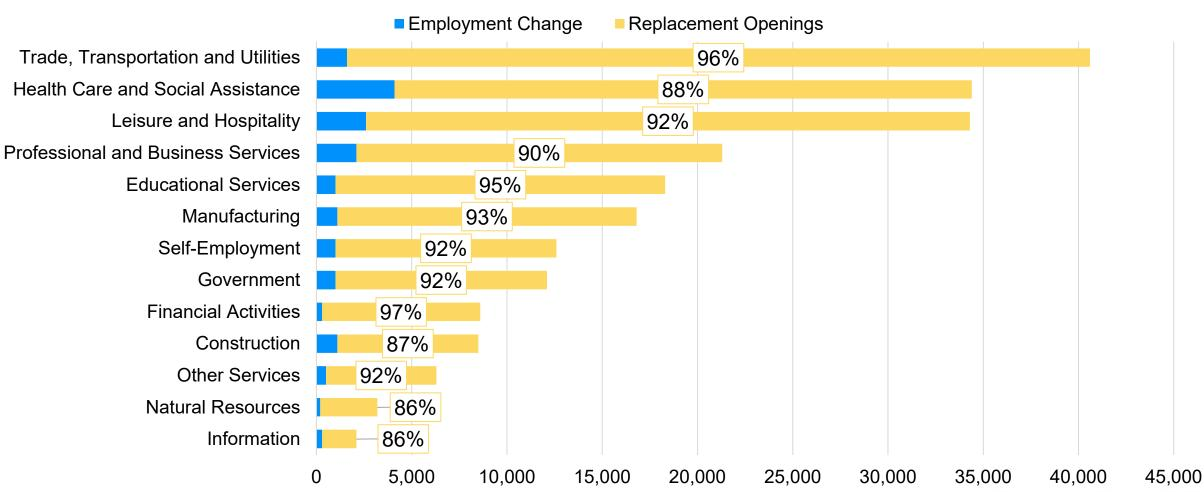
Source: Oregon Employment Department, 2022-2032 Industry Employment Projections

15

Employment Department

# The vast majority of job openings are due to replacement

### Projected Employment Change, 2022-2032



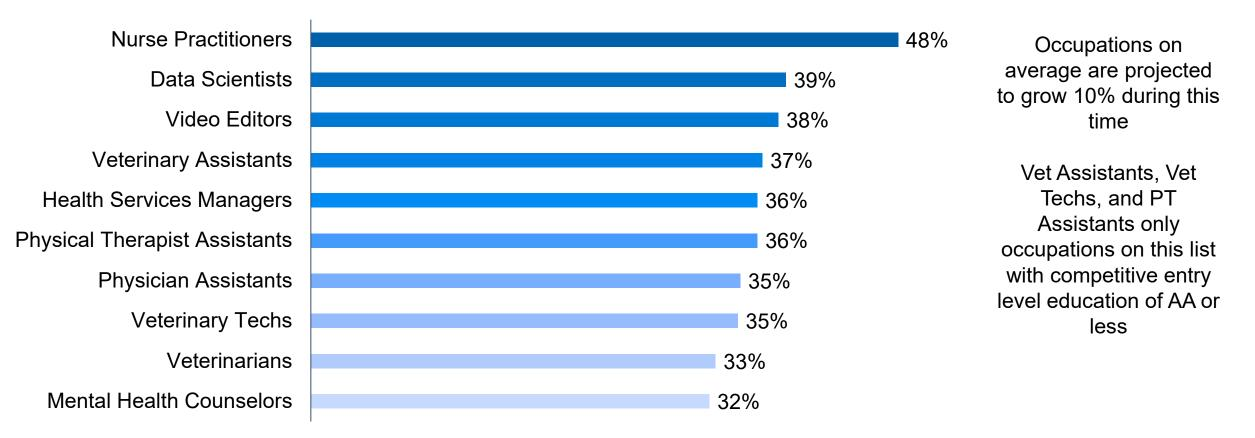
Source: Oregon Employment Department, 2022-2032 Industry Employment Projections

16

Employment Department

# The *fastest growing* jobs are skewed towards health and tech

### Fastest Growing Jobs 2022-2032 Lane County occupations employing 50+ in 2022



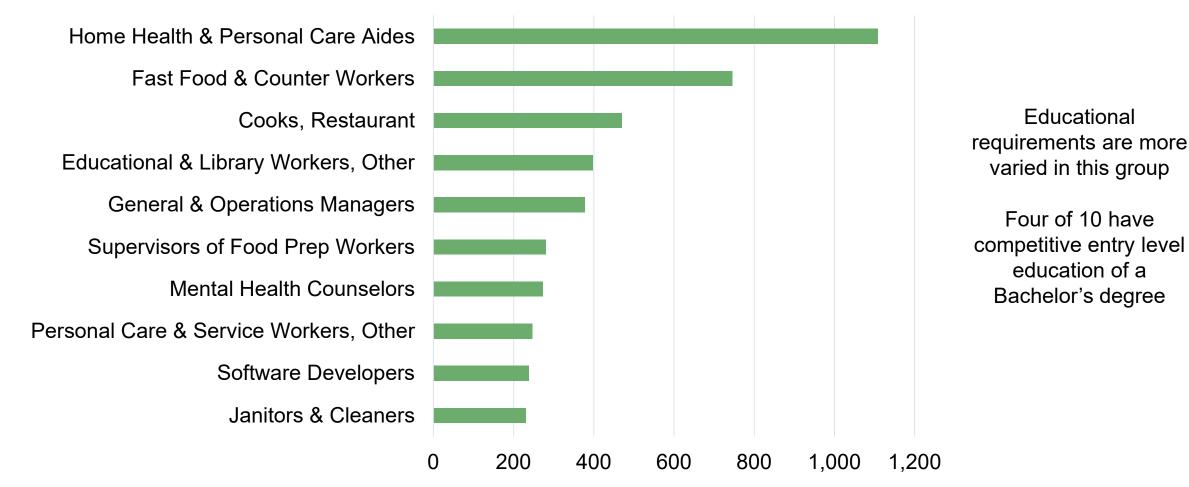
Source: Oregon Employment Department, 2022-2032 Occupational Employment Projections

17



# While jobs with the most growth openings are more varied

Lane County occupations with the most growth openings, 2022-2032

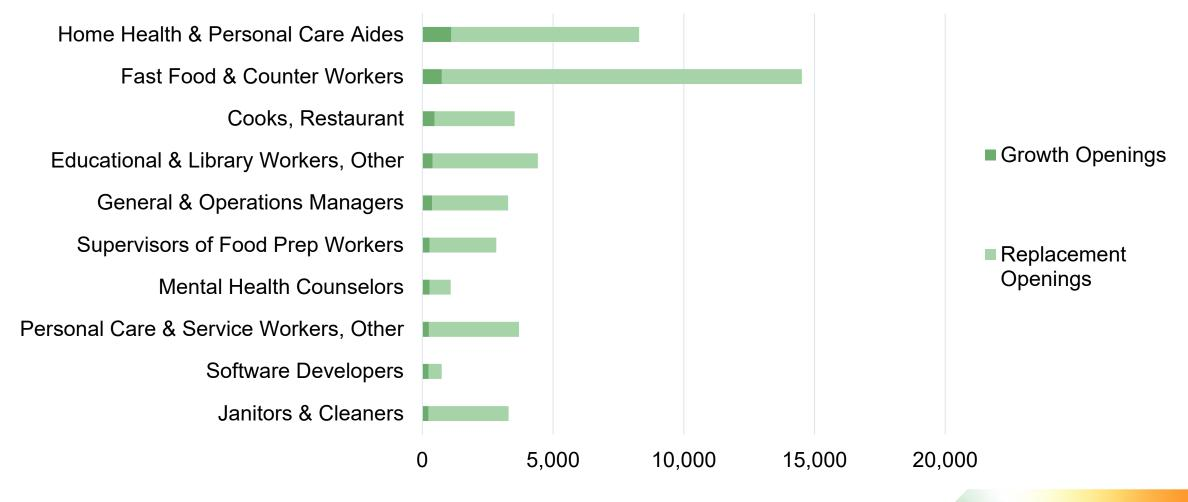


Source: Oregon Employment Department, 2022-2032 Occupational Employment Projections



# Replacement needs vary by turnover and size of occupation

Lane County occupations with the most growth openings, 2022-2032



Source: Oregon Employment Department, 2022-2032 Occupational Employment Projections



### Qualityinfo.org has tools and contacts for all this data and more



Search

Q

#### 🕋 Tools 🔻 Regional Info 🔻 Data Publications Press Release

#### **OUR LATEST RESEARCH**



### Fall 2023 Hiring Among Oregon's Private Employers

#### Anna Johnson Jan 25

Each quarter, the Oregon Employment Department surveys private employers from all industries and areas of the state to ask about the job vacancies th...

#### Jan 24

Succession Plans: Low Growth Industries with Lots of Job Openings

#### Jan 22

Race and Ethnic Diversity in Oregon's Workforce

#### Jan 8

Oregon's Aging Workforce by Industry and County in 2022

#### Dec 21

Oregon Jobs Projected to Increase 10% by 2032

#### Dec 21

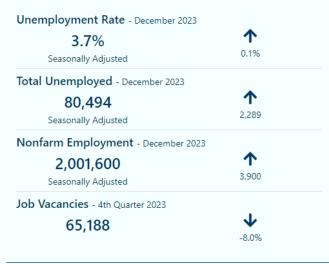
10-Year Occupational Projections Show Broad-Based Job Opportunities Statewide

#### Dec 13

The Hospital Industry and Workforce Update – Before and After the Pandemic Recession

More Articles

#### **OREGON ECONOMIC INDICATORS**



### **JOB & CAREER SEARCH**

Enter job title	Find Jobs
Enter career title	Get Report

20



Henry Fields Workforce Analyst, Lane and Douglas counties <u>Henry.L.Fields@employ.oregon.gov</u> (541) 359-9178

**Recent Publications and Presentations** 

